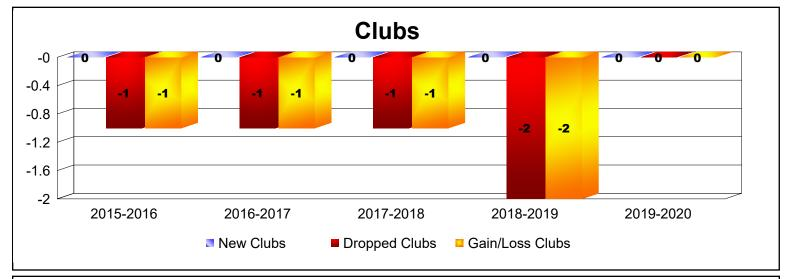
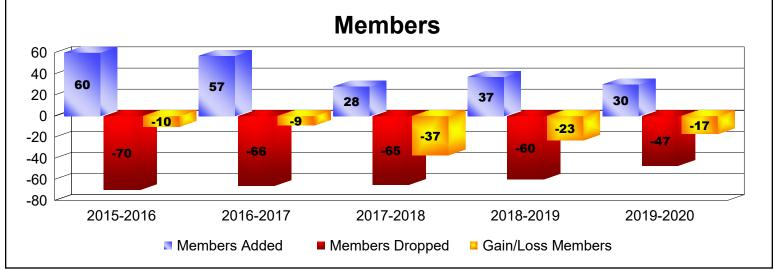
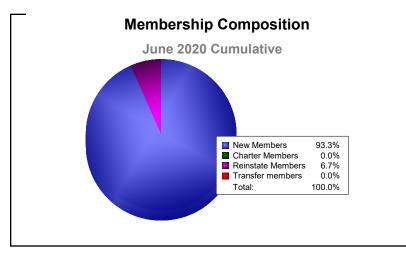
District 28 U

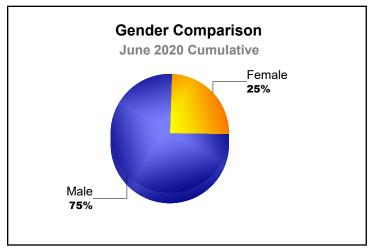
As of June 2020 Cumulative

Year	New Clubs	Dropped Clubs	Gain/ Loss Clubs	New Members	Charter Members	Reinstate Members	Transfer Members	Total Member Added	Total Members Dropped	Gain/ Loss Members
2015-2016	0	-1	-1	54	0	2	4	60	-70	-10
2016-2017	0	-1	-1	56	0	0	1	57	-66	-9
2017-2018	0	-1	-1	24	0	3	1	28	-65	-37
2018-2019	0	-2	-2	33	1	2	1	37	-60	-23
2019-2020	0	0	0	28	0	2	0	30	-47	-17
Average	0	-1	-1	39	0	2	1	42	-62	-19









MBR0065 Page 1 of 1 7/7/2020 3:47:33AM